

# Campus Solutions - Student Records California State University, Fullerton

## **Business Process Guide**

## **Viewing a Student Group**

DOCUMENT INFORMATION	
Module	Student Records
Author	Melissa K. Whatley
eReference	Sharepoint: Student Records, Business Process Guides, CSUF Business Process Guides, Finalized BPG's, BPG Viewing a Student Group-FINAL

DOCUMENT HISTORY			
DATE	Вү	ACTION	PAGES
08/25/2007	M.K.Whatley	Draft Written	
08/28/2007	P. Rhinehart	Draft Feedback	
08/31/2007	M.K. Whatley	Feedback incorporated	
09/04/2007	P. Rhinehart	Sign Off	
02/01/2008	D. Briggs	Testing/Proofreading	
02/01/2008	M. Medina	Format Check	
03/27/2008	D. Briggs	Revised	
06/13/2008	D. Briggs	Updated Process Overview (Group Ownership Chart)	
02/27/2012	S. Martinez	Updated for 9.0 Upgrade	

## **TABLE OF CONTENTS**

Горіс	
Process Overview	1
Where the Data for This Process Comes From	2
Where the Data from This Process Goes	2
Related Information	
Prerequisites and Assumptions	
Key Definitions	
1.0 Viewing a Student Group	
1.1 Search for a Student in the System	
1.2 Viewing Student Groups	5
Expected Outcomes	6



#### **Process Overview**

Students may be put in a group for a variety of reasons. A student may be active in more than one student group at a time. The Department that uses that student group will be responsible for maintaining the group for accuracy. Students must be added and made inactive once no longer part of the student group. This is one reason that student groups should be used only if there will be very few occasions the student would no longer be part of that group.

Student Records may utilize student groups to identify special groups for registration. Also, they may be used for tracking purposes when there is no other way to do so. Financial Aid may use student groups for special consideration when packaging their aid.

Since some Student Groups have impacts on Financial Aid or Student Financials processing, it is important that the Effective Dates entered for Student Groups are before the term when the Student Group change should be in effect.

#### STUDENT GROUP OWNERSHIP

Values	Student Group Long Description	Maintained By:
60PL	Sixty Plus	Admissions and Records
BTEP	Blended Teacher Education	Center for Careers in Teaching
COBH	College of Business Honors	College of Business & Econ
COMP	Compass	Freshman Programs
DISA	Disabled Student	Disabled Student Services
DIVR	Student Diversity Program	
ECSS	ECS Scholars	Freshman Programs
EMPW	Employee/Faculty Work Rel Waiv	Human Resources
FOUR	Finish in Four	Academic Advisement Center
FRFT	Freshman Future Teachers	Freshman Programs
FULF	Fullerton First Year	Freshman Programs
HONR	Honors Program	University Honors Program
HOPC	Hope Contract	Admissions and Records
IRVN	Irvine Registration Restriction	Admissions and Records
LIVE	Live and Learn	Freshman Programs
MENT	Mentor Program	
MINE	Minority Engineering	Minority Engineering Program
PARA	Paraprofessional Teacher Train	Admissions and Records
PRES	President's Scholars	Office of the President
REHB	Rehabilitation	Student Financial Services
RESD	Residence Hall - Double Occup	Residence Life
RESS	Residence Hall - Single Occup	Residence Life
ROTC	ROTC Program	ROTC Program
SACT	Student Activity	Associated Students
STGO	Student Government	Associated Students
STP1	STEP Program phase 1	Center for Careers in Teaching
STP2	STEP Program Phase 2	Center for Careers in Teaching
STP3	STEP Program Phase 3	Center for Careers in Teaching
UNAM	University Ambassador	Associated Students



#### Where the Data for This Process Comes From

Students may be identified as a member of a student group for a variety of reasons. The department identifying the specific student group will need to code the student as member of this group in order to assist with the related business process tied to the group membership (e.g. registration priority, specific billing group, etc.). The department which "owns" the student group is responsible for identifying the student as a member of the specific group, monitoring the continued eligibility for membership of the student in that student group and determining when the student is no longer eligible to be identified as being a member of the student group.

#### Where the Data from This Process Goes

Data from this process is utilized by the student group "owner" for identification of the student for related departmental processing and reporting purposes.



#### **Related Information**

#### **Prerequisites and Assumptions**

A student may belong to more than one student group. The department which "owns" the student group determines the criteria for eligibility in the student group and whether the student meets the designated criteria for student group membership.

Prerequisites and Assumptions	
PREREQUISITE/ASSUMPTION	DETAIL
Multiple Group Identification	A student may belong to one or many student groups.
Department Identification and Ownership	A department establishes a business need to identify a group of students with like characteristics, who require specific processing or reporting. The department is responsible for setting the criteria required to be a member of the student group. In addition, the department is responsible for identifying students who belong to this group and monitoring the student's continued membership in the group.

#### **Key Definitions**

Include important definitions of business or technical terms, including acronyms which may be unfamiliar to the intended audience of this document.

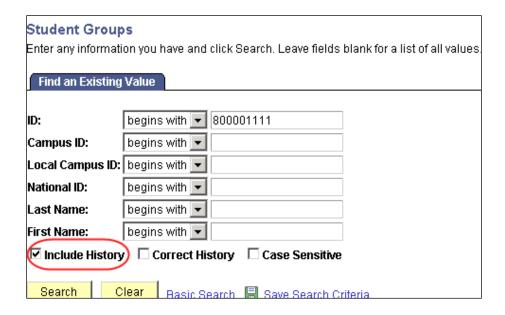
Key Definitions	
TERM / ACRONYM	DEFINITION
Student Group	A group of students who meet designated criteria set by the "owner" department
"Owner" Department	The department that has established a business need to identify a group of students with like characteristics, who require specific processing or reporting



#### 1.0 Viewing a Student Group

#### 1.1 Search for a Student in the System

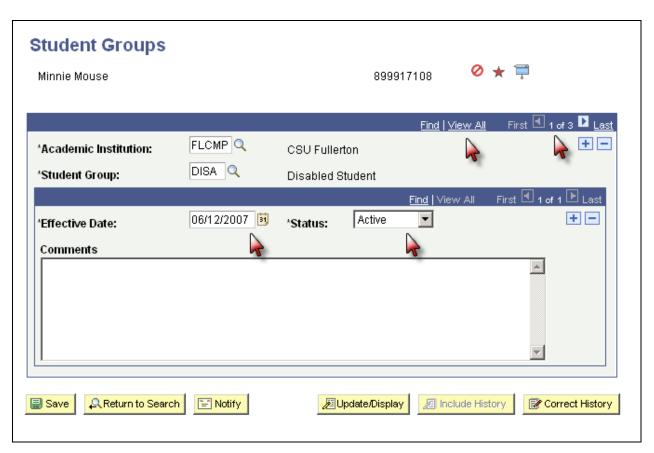
Navigation: Records and Enrollment > Career and Program Information > Student Groups

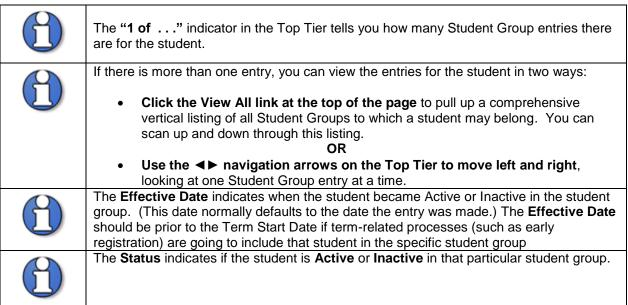


Step 1	Click on Include History
Step 2	Locate the student by entering the student <b>ID</b> , or you can search by <b>Last Name</b> , <b>First Name</b> . Click on <b>Search</b> button.



#### 1.2 Viewing Student Groups







## **Expected Outcomes**

Using this Business Process Guide, you should be able to obtain the following results:

- Identify the Student Groups to which the student belongs.
- Identify when the student became Active or Inactive in the Student Groups to which the student belongs.