

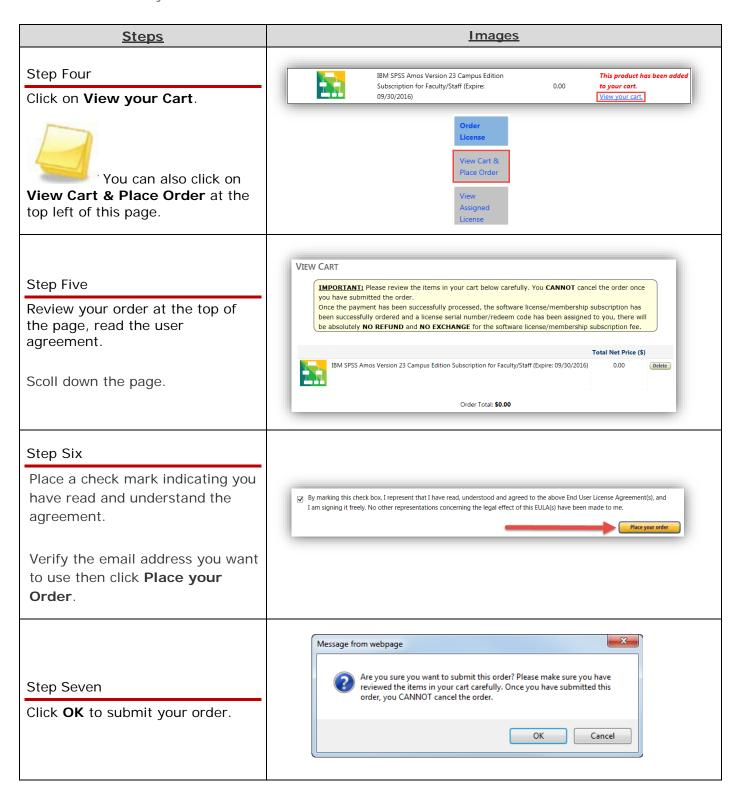
IBM SPSS Amos download & installation instructions

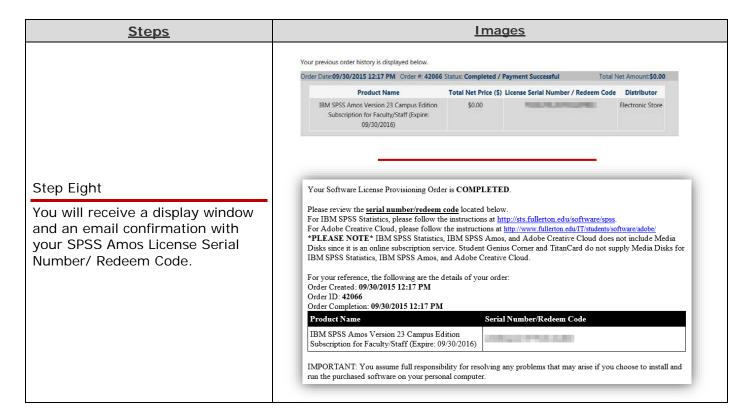
- 1 Get your Authorized Software Code.
 - 2 Minimum System Requirements.
 - 3 Download the Software. Software Trial: SPSS Amos (CSUs official and FULL VERSION of SPSS Amos software)
 - 4 Create an Account.
 - 5 Installing your Software.
 - **6** Authorize your Software.

NEED MORE DETAILS? KEEP READING!

1 Get your Software Authorization Code

<u>Steps</u>	<u>Images</u>
Step One Go to http://www.fullerton.edu/it/ services/software. Click Get Adobe or SPSS Amos Software Codes.	SPSS SOFTWARE SPSS is now downloaded over the web. You will need an activation code which you can get by logging into the request site using the button below. • SPSS System Requirements • SPSS Installation Guide Get Adobe or SPSS Software Codes
Step Two Type your Portal username and password in the Faculty/Staff Login section. Then click Login .	Welcome to the Software License Provisioning System. This web application is a custom program created for Faculty and Staff to obtain a license key/redeem code for specific software distributed by Division of Information Technology at California State University, Fullerton. Before signing in to this system, please make sure your laptop or computer meets the minimum requirements to install and run the desired software. For more information about the minimum system requirement, please visit http://www.fullerton.edu/fi/sen/ces/software . For more information about the minimum system requirement, please visit http://www.fullerton.edu/fi/sen/ces/software . For more information about the minimum system requirement, please visit http://www.fullerton.edu/fi/sen/ces/software . For more information about the minimum system requirement, please visit http://www.fullerton.edu/fi/sen/ces/software . For more information about the minimum system requirement, please visit http://www.fullerton.edu/fi/sen/ces/software . For more information about the minimum system requirement, please visit http://www.fullerton.edu/fi/sen/ces/software . Well of the minimum system requirement, please visit

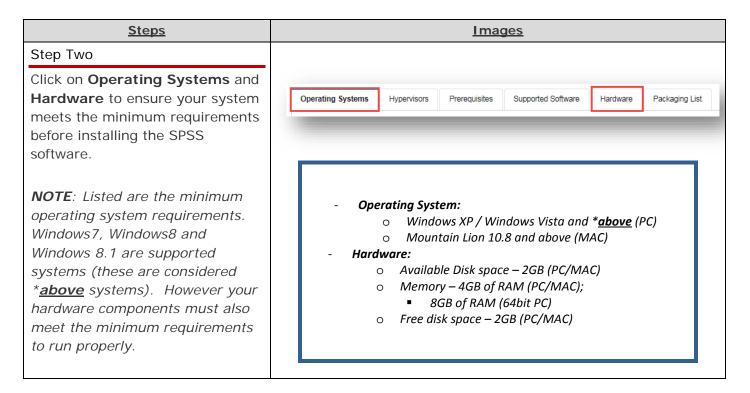




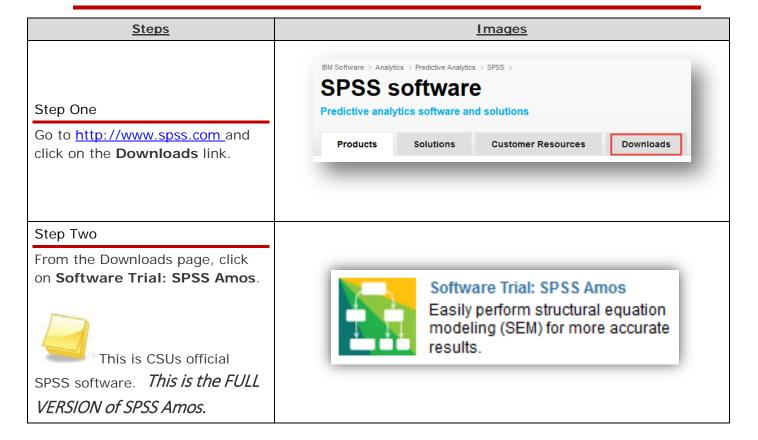
2 Minimum System Requirements

See the following IBM link for more detail on a specific system or other operating system: <u>SPSS</u> <u>Statistics System Requirements</u>.

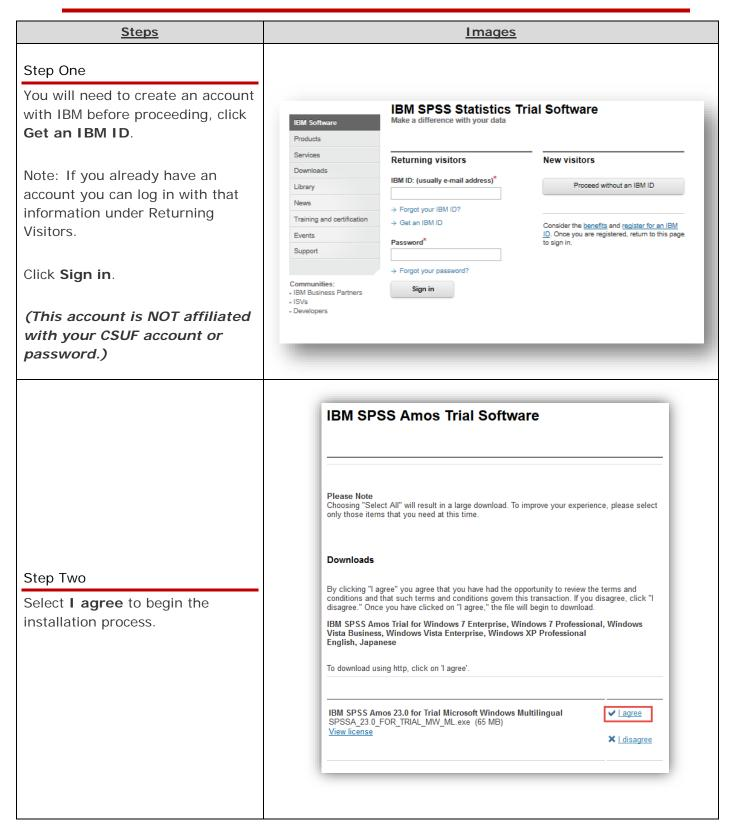
<u>Steps</u>	<u>Images</u>
Step One Click on the following link SPSS Statistics System Requirements	SPSS Statistics Predictive Analytics > SPSS > SPSS Statistics > SPSS Statistics Put the power of advanced statistical analysis in your hands
or copy and paste this URL (http://www- 01.ibm.com/software/analytics/s pss/products/statistics/requireme nts.html) in your browse.	SPSS Statistics System Requirements The system requirements for SPSS Statistics include operating system and hardware requirements. SPSS Statistics Desktop Platforms
Select your Operating System .	→ Linux → Mac OS → Windows

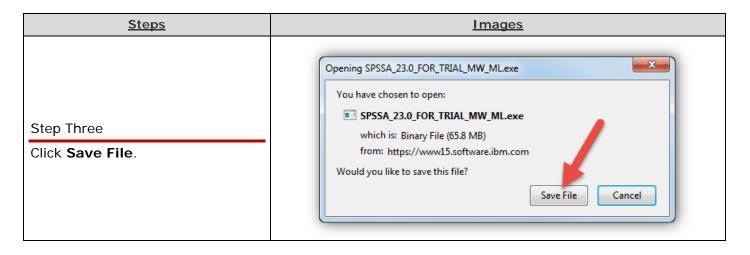


3 Download the Software



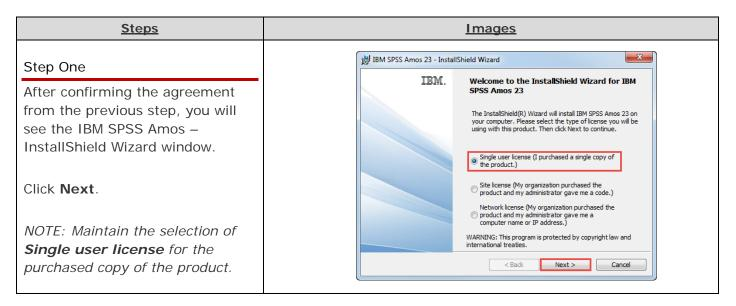
4 Create Account

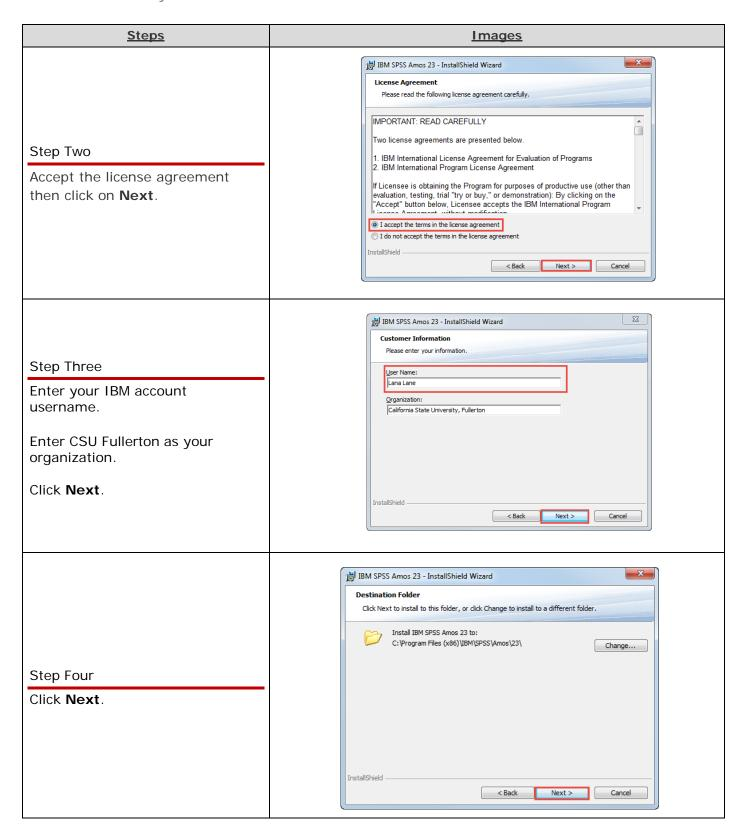


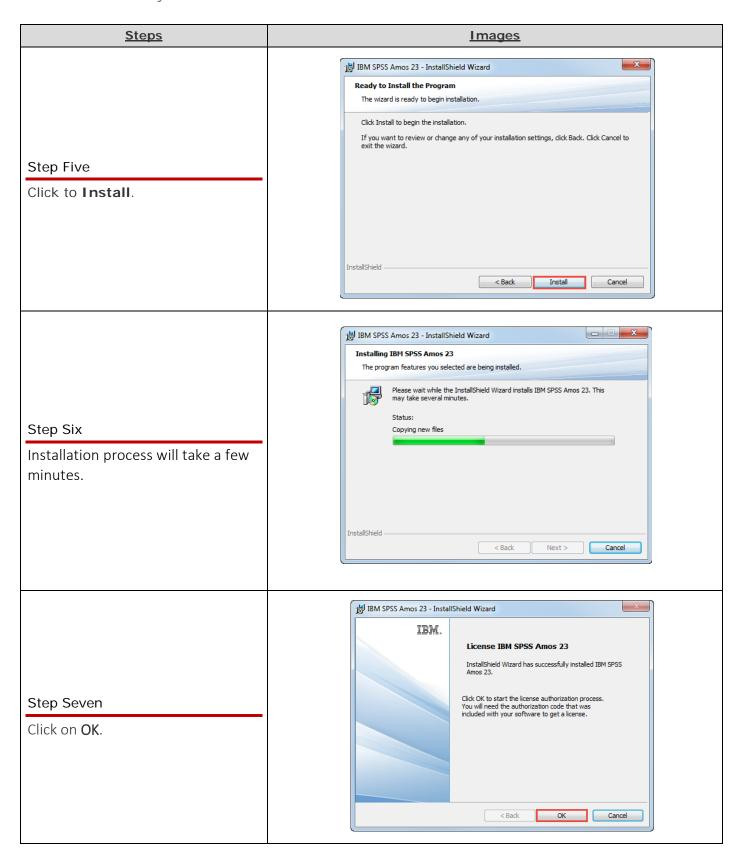


5 Installing your Software

The instructions for this guide were done on a PC; however the installation screens will be the same for a Mac.







6 Authorize your Software

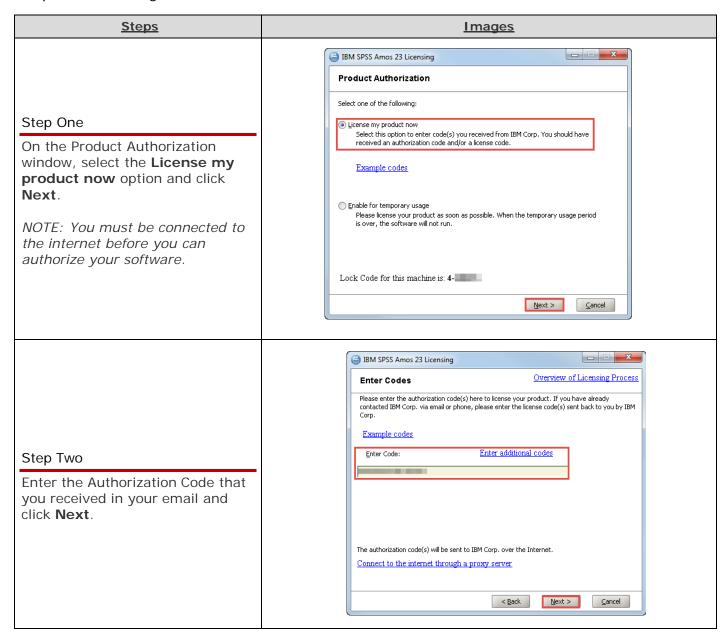
Once the software has been installed, you will be prompted to authorize it.

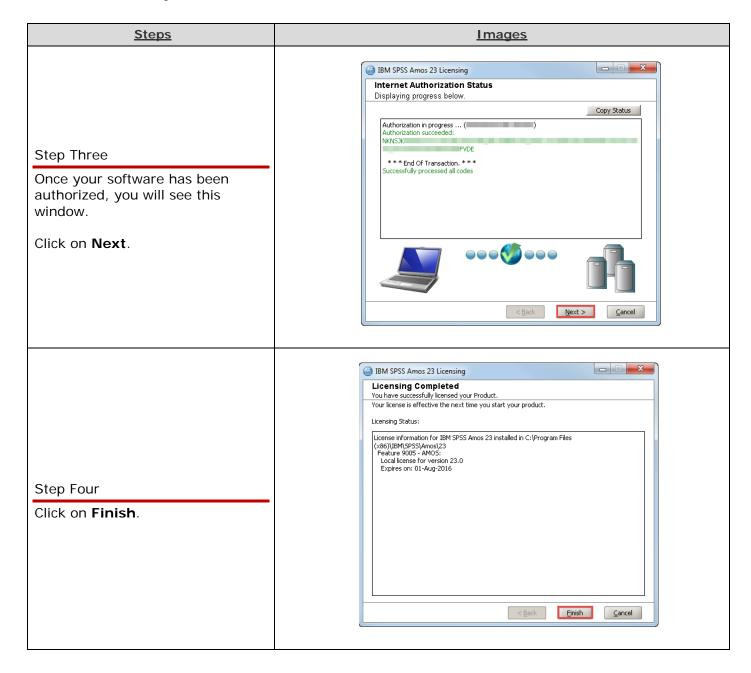
OMG I can't find my Authorization Code!

Don't panic! First, check your Faculty/Staff email account. You should have received an email with the license serial number when you placed the order.

I think I deleted that email!

Okay. Go to https://apps.fullerton.edu/E-Licensing and select Faculty/Staff. Log on with your Portal username and password. Click View Purchased License on the left. Voila! There are all of the serial numbers for software that you ordered through CSUF.





Need More Help?



Visit the Faculty/Staff <u>Academic Technology Center</u> located on the second floor of Pollak Library South (PLS-237).

Contact the CSUF, Information Technology Help Desk at 657-278-7777 or <u>e-licensing@fullerton.edu</u>

For Technical Support please contact **IBM SPSS Customer Support** Customer Support Customer Support (3280711) / CSUF Customer# (1363353)