WHERE HAVE THEY GONE? 2014 GRADUATES



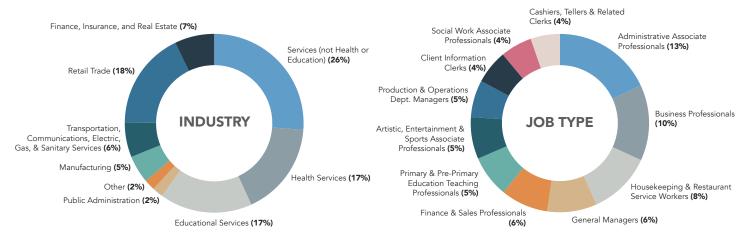


1,039 was contacted by the SOCIAL SCIENCE REAEARCH CENTER

In the Spring of 2015 to complete a survey

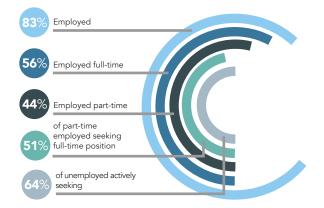
36% Response Rate
372 Respondents

EMPLOYMENT

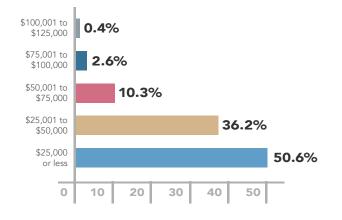


The job titles displayed were coded using the Standard Classification of Occupations 2008 (ISCO-08) developed by the United Nation's Department of Economic and Social Affairs Statistic Division.

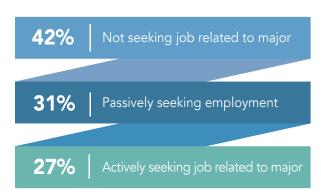
Current Employment Status of Respondents



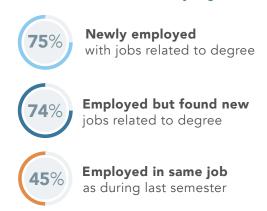
Personal Annual Income of Survey Respondents



Job Search During Their Last Semester



Post-Graduation Employment



POST GRADUATE EDUCATION

Top 3 Master's Degree Sought

Health & Human Development (36%)

Education (18%)

Humanities & Social Sciences (18%)



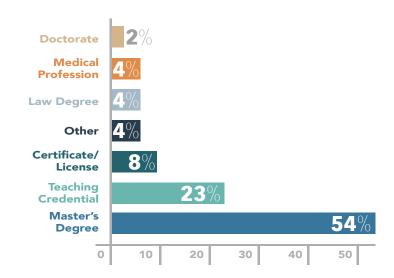
21 % Enrolled in Graduate Program since graduation



Plan on enrolling in the future for those not currently enrolled



Of those currently enrolled are at Cal State Fullerton



IMPACT OF CAREER CENTER SERVICES

50% Utilized Career Center services while enrolled at CSUF or within one year of graduation.

Strongly Agree or Somewhat Agree would recommend Career Center services to other students.

Strongly Agree or Somewhat Agree
Career Services helped them achieve

Most Utilized Services

- Resume & interview prep. assistance
- Finding an internship/ part-time job
- Job interview on campus

- Career counseling/ advisement
- Workshops

Graduate/professional school services

- Online internship/ job postings
- Job fair/networking event
- Career Center LinkedIn Group

INTERNSHIPS



Particpated in an internship program

during their time at CSUF

61% of those who utilized Career Center services participated in an internship compared to those who did not use these services (48%)

24% Secured a position for a Paid Internship

76% Secured a position for a Unpaid Internship











